#### OS Security Virtualization

Radboud University, Nijmegen, The Netherlands



Winter 2017/2018

## A peek into 2018

- January 9, hoorcollege: Q&A (exam preparation)
- ▶ January 11, werkcollege: presentation of last homework
- ▶ January 16, hoorcollege: guest lecture

#### A short recap

- Accept that applications behave maliciously
- Limit damage by separation, compartmentalization, or isolation
- Fairly simple approach: chroot
  - "Jail" process inside a subdirectory
  - Filesystem content outside the subdirectory is not visible
  - By design: root can escape
- More general concept: OS-level virtualization:
  - OS offers multiple user-space instances
  - Instances are called containers, jails, or partitions
  - Each container can see only part of the resources (I/O, CPUs, memory, file system)
- Example of OS virtualization: Linux containers (LXC)
- Main concepts of LXC:
  - namespaces (restrict what a container can see)
  - cgroups (manage resource sharing between containers)

# Advantages of OS-level virtualization

- Fairly easy to set up
- Convenient for testing new configurations
- Essentially no overhead or performance loss
- System-level backups:
  - Take "snapshot" of complete container
  - Easy to restore to sane state from snapshot
- Run multiple environments in parallel
- ▶ Example: Development Debian system in chroot on Android phone

# OS-level virtualization for security?

Relationship status: it's complicated

- Already chroot provides more separation than nothing
- chroot "jails" may be sufficient for stronger separation of non-root processes
- General limitation: root can escape
- Similar with privileged LXC containers
- Unlimited root can escape containers
- Different: unprivileged containers (since LXC 1.0)
- Map container user root to non-root user outside the container
- ► Kernel and drivers are still part of the TCB

#### Additional limitations

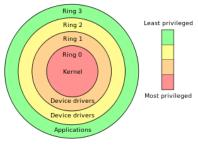
- Cannot use containers for testing different OS
- Container snapshots exclude the kernel
- Container snapshots exclude memory content

#### Emulation

- Can emulate a whole computer in software
- Install guest unmodified guest OS in the emulator
- Translate all instructions from guest to code running on the host
- Can even translate from one architecture to another
- Examples:
  - QEMU (Quick Emulator), emulates x86, PowerPC, ARM, SPARC,...
  - Virtual PC for MAC, emulates x86 on PowerPC
  - ZSNES emulating Super Nintendo on Windows, Linux,...
- Disadvantage: serious performance penalty

# Paravirtualization

- Idea: Multiple virtual machines executing code natively
- Requires code for the underlying architecture
- Does not incur performance penalty
- Requires virtual machine manager (VMM) or hypervisor
- VMM needs higher privilege than OS!
- Idea: run VMM in ring 0, guest OS in ring 1
- Guest OS and drivers need to be modified
- Ring-0 instructions need to be replaced by hypercalls



### Software full virtualization

- Main disadvantage of paravirtualization: requires modified guest OS
- Question: can we fully virtualize machines?
  - Hypervisor (VMM) manages virtual machines
  - Guest OS is not aware that it's in a virtual environment
- Concept is old: mid 60s, IBM M44/44X experimental system
- Is it possible on, e.g., x86?

"In 1998, VMware figured out how to virtualize the x86 platform, once thought to be impossible, and created the market for x86 virtualization. The solution was a combination of binary translation and direct execution on the processor that allowed multiple guest OSes to run in full isolation on the same computer with readily affordable virtualization overhead"

 $\tt https://www.vmware.com/techpapers/2007/understanding-full-virtualization-paravirtualizat-1008.html$ 

- Run everything natively, except ring-0 instructions
- Translate ring-0 instructions on the fly (similar to emulation)

#### Hardware full virtualization

- Disadvantage of software full virtualization: complex VMM
- For example: need to emulate MMU access in software ("shadow tables")
- VMM is inherently inside the TCB
- Also this is not free of performance overhead
- Solution: do it in hardware
- Introduce protection ring -1 for hypervisor
- Implemented on various modern architectures:
  - Intel VT-x (and VT-i on Itanium), introduced 2005
  - AMD-V, introduced 2006
  - ARM Virtualization Extensions (VE)
- Modern implementations also include hardware memory virtualization
- Multiple hypervisors for x86/AMD64 hardware virtualization, e.g., VMWare Workstation, Linux KVM, Xen

#### Xen

- Xen hypervisor originally used paravirtualization
- Since version 3, Xen is using hardware virtualization
- One privileged VM ("domain") called dom0:
  - Initial VM started at boot by the hypervisor
  - Required by the hypervisor
  - Able to create and shut down other VMs
  - Has access to hardware drivers and networking
  - Manages access to shared hardware (e.g., networking) by other VMs
- Unprivileged (all other) VMs are called domU
- For security:
  - Run all applications in domU VMs
  - Only admin/management tasks run in dom0
- Malicious applications cannot affect applications in other domU VMS and cannot affect dom0 (except if they compromise the Xen hypervisor)

# I/O Virtualization

- ▶ By default, dom0 takes care of networking, USB, Bluetooth
- This is a security nightmare!
- Example 1: BadUSB
  - Reprogram microcontroller in a USB stick
  - Stick will act like a keyboard and "type" malicious commands
- Example 2: BlueBorne (Sep. 2017)
  - Eight vulnerabilities in Bluetooth
  - Affects Android, iOS, Linux, Windows
  - Does not require "pairing" with malicious device
- Example 3: Buffer overflow in Broadcom WiFi driver (CVE-2017-11120)
- Solution: I/O Virtualization
- Assign I/O devices to VMs
- Use input-output memory management unit (IOMMU) for DMA
- Examples: Intel VT-d, AMD-Vi

# Qubes OS

- Desktop (mainly laptop) operating system building on Xen
- Developed by Invisible Things Lab (ITL, founded by Joanna Rutkovska)
- Builds on Xen
- Dom0 is running Fedora Linux
- Multiple tools to integrate working with VMs



Follow ~

If you're serious about security, @QubesOS is the best OS available today. It's what I use, and free. Nobody does VM isolation better.

#### Dom0, Template VMs, and AppVMs

- Standard for Xen: dom0 is in charge of admin
- For Security: dom0 has no networking
- Updating dom0: download updates in other VM, copy to dom0, verify signatures
- Not perfect security: malicious rpms could exploit bug in GPG verification
- ► For applications, install software in template VMs
- ▶ ITL-supported template VMs: Fedora, Debian
- Don't actually run template VMs (except for updating)
- Run AppVMs that (typically) mounts the root FS from a template VM read-only
- Only /home and /usr/local are persistently writeable
- Rebooting an AppVM restores the clean state of the template VM
- Can make changes to AppVMs persistent (but not stealthily so)

#### Standalone and HVMs

Three main advantages of template-derived VMs:

- No need to keep duplicate copies of root file system
- Easy restore to clean state via reboot
- Centralized updates
- Disadvantages:
  - We don't want untrusted software in our template VM
  - We are restricted to Linux on AppVMs
- Solution:
  - Standalone VMs that have their own root-file-system copy
  - Hardware VMs (also standalone) to support, e.g., Windows
  - Use Qubes Windows tools for integration with other VMs

#### Separation by security domains

- Create different AppVMs for different tasks or roles
- Example:
  - AppVM for e-mail
  - AppVM for online shopping
  - AppVM for banking
  - AppVM for Skype
  - AppVM for general web browsing
  - AppVM for research
  - AppVM for teaching
  - ▶ ...
- VMs have colors, typically used to indicate "trust level"
- Each of those AppVMs has their own home directory
- Compromising the Skype VM does not give an attacker access to e-mail, banking TANs, online-shop logins, exams, ...
- That's even with full root access to the Skype AppVM!
- Consequence: No root password by default

#### Messaging and data transfer

► Full separation is too strong, wouldn't allow typical workflow:

- Attach pdf of a research paper to e-mail
- Download a picture for lecture slides
- Send exam questions in an (encrypted!) e-mail to colleagues
- Solution: secure file copy between VMs
  - qvm-copy-to-vm VMNAME FILENAME
  - Copies to target VM into /home/user/QubesIncoming/SOURCEVM
  - Won't overwrite existing files
  - VMs other than source or destination of the copy cannot "steal" the file
  - Feedback (confirmation dialog) presented to user by dom0
- Qubes inter-VM-copy uses Xen shared memory
- Can copy-paste via Qubes clipboard
  - Copy from local clipboard of source VM by CTRL-Shift-C,
  - Paste into local clipboard of destination VM by CTRL-Shift-V
  - Pasting from global clipboard will clear contents

#### **DispVMs**

- Common scenario: you receive a pdf by e-mail
- Question: Where/how do you open this pdf?
- Considerations:
  - The pdf is highly untrustworthy, shouldn't open in mail VM
  - What should happen if we click on the pdf?
- Solution: qvm-open-in-dvm
- Create lightweight disposable VM (DispVM), copy pdf in there, open
- DispVM is destroyed after you close the pdf
- Careful when opening and editing an office document
- > You save the document, close LibreOffice and all changes are lost!

#### GUI separation

- Why would you go through the hassle of using Qubes?
- Maybe the best answer: GUI separation
- In Linux, under X, every program can read and write mouse and keyboard input to all other programs!
- Wait, what?!

"If you have two GUI applications, e.g. an OpenOffice Word Processor, and a stupid Tetris game, both of which granted access to your screen (your X server), then there is no isolation between those two apps. Even if they run as different user accounts! Even if they are somehow sandboxed by SELinux or whatever! None, zero, null, nil!" "The X server architecture, designed long time ago by some happy hippies who just thought all the people apps are good and non-malicious, simply allows any GUI application to control any other one. No bugs, no exploits, no tricks, are required. This is all by design. One application can sniff or inject keystrokes to another one, can take snapshots of the screen occupied by windows belonging to another one, etc."

—Joanna Rutkovska

https://blog.invisible things.org/2011/04/23/linux-security-circus-on-gui-isolation.html

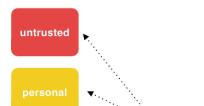
#### Easy demo

#### Full screen

- You may have noticed the yellow border around the slides
- Qubes by default does not support fullscreen mode for AppVMs
- Reason: Fullscreen software can trick user
- Examples:
  - Pretend that screenlock is active, obtain user's password
  - Pretend to crash and fake other application's input (e.g., browser with Facebook login page)
- Qubes' colored frame always makes clear in what VM you are
- Can enable full-screen through AppVM configuration in dom0

# Networking

- ▶ NIC drivers and network stack are naturally exposed
- Need to keep them out of dom0
- $\blacktriangleright$  Use I/O virtualization to map network devices to sys-net VM
- sys-net does not contain any sensitive data, except for WiFi passwords
- AppVMs connect via sys-firewall through sys-net
- Firewall rules for AppVMs are stored in dom0, provided to and enforced by sys-firewall
- Ideally limit network access of trusted AppVMs
- Examples:
  - mail VM only has access to SMTP and IMAP server
  - research VM only has access to some git servers
  - shopping VM only allows HTTPS

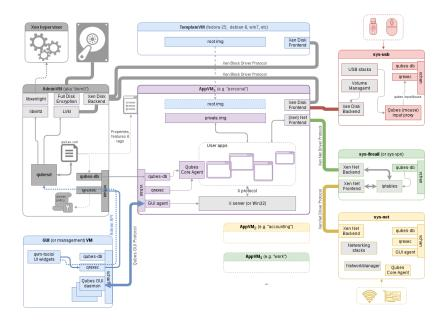




- ▶ Would you plug a USB stick somebody gives you into your laptop?
- Generally a large security risk; used to compromise air-gapped systems in the real world!

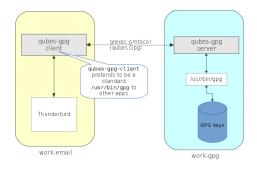
https://www.youtube.com/watch?v=ZI5fvU5QKwQ

- Qubes optionally creates sys-usb VM
- USB VM has control over all USB controllers
- BadUSB attack would compromise only untrusted VM
- Disadvantages:
  - Slightly more effort to copy files to USB stick
  - No USB input devices in other VMS



# Qubes and GPG

- mail VM needs access to GPG keys
- How trusted is your mail VM?
- Wait, does the mail VM need access to GPG keys?
- It doesn't, it needs access to decryption and signing
- ▶ GPG can be used with a smartcard, keys never leave the card
- Idea: simulate a smartcard in a trusted VM (no network access)



https://www.qubes-os.org/doc/split-gpg/

# Limitations of Qubes

- Aiming at single-user laptop usage scenario
- Security by isolation creates small overhead in workflow
- Not (yet) the OS I would recommend my mother to use
- Relies on security of Xen
- Has been vulnerable via Xen vulnerabilities in the past
- Relies on security of various components in dom0
- Relies on security of more privileged components than hypervisor:
  - ► Intel SMM ("System Management Mode"), protection ring -2
  - Intel ME ("Management Engine"), protection ring -3
  - BIOS
  - Hardware

MIRED	Intel Chip Flaws Leave Millions of Devices Exposed							
USINESS	CULTURE	DESIGN	GEAR	SCIENCE	SECURITY	TRANSPORTATION	PHOTO	
		SHARE	INTEL CHIP FLAWS LEAVE MILLIONS OF DEVICES EXPOSED			MOST	MOST POPULAR	
		onatu						
		f SHARE	MILLIONS	OF DEVIC	ES EXPOSEI		CULTURE 'Star Wars: The Last Jedi': We Need to Talk About The	
		TWEET				≤ AI	Big Controversy ANGELA WATERCUTTER PETER RUDIN_JORDAN	
			***		1 × *	and the second	BACKCHANNEL Silicon Valley Techies Still Think They're the Good	
		EMAIL	* *		1 2 2	DS Securit	VERIN WERTEN Virtual	

# General design principles for secure systems

- Move critical, exposed components outside of TCB
  - Network stack
  - USB
- Shrink TCB to necessary minimum
- Ideally: formally verify TCB
- Separate security domains (with corresponding data)
- Limit damage done by malicious non-TCB software

# Prettige Kerstdagen!